Airports near Sheffield

The closest airport to Sheffield are Manchester, Leeds Bradford, and East Midlands. Manchester Airport is the best option for Sheffield, considering the easy train transfer. However, you may prefer to fly through East Midlands and Leeds Bradford.

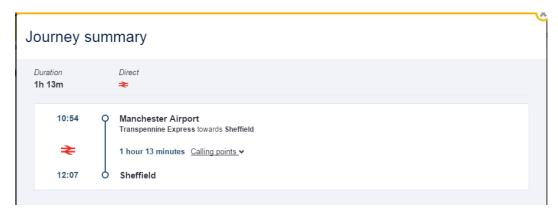
Transferring from/to Airports

Train lines are the most convenient way airport transfer purposes. Below you can find the detailed information about the closest train stations to each airport and how to get those train stations. Please visit www.trainline.co.uk in order to book your train ticket.

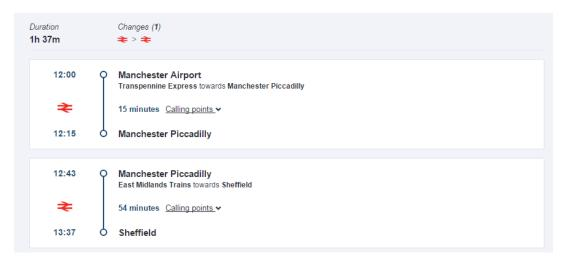
Manchester Airport to Sheffield

"Manchester International Airport (MIA)" train station is at walking distance to Manchester Airport. So, if you prefer flying to Manchester Airport you can easily transfer to the Manchester International Airport train station to take your train for Sheffield (SHF). Please look for the code MIA to pick the correct station on the booking website. Sample routes are given below, one being direct one having change at the Manchester Piccadilly train station.

For more information please visit http://www.manchesterairport.co.uk/



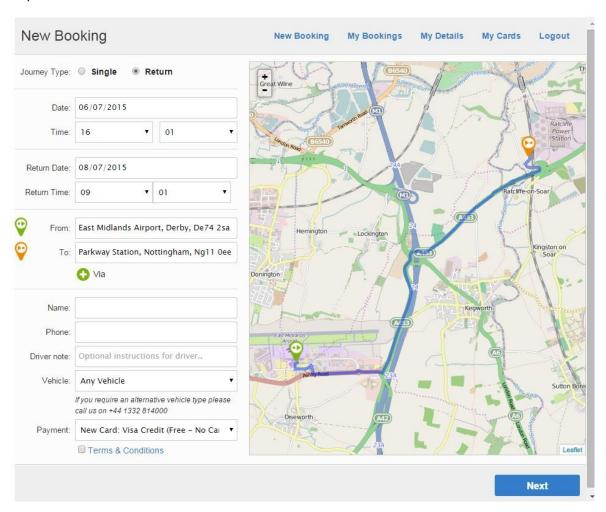
Journey summary



East Midlands Airport to Sheffield

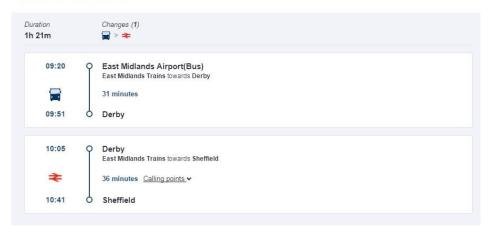
There are two alternatives to transfer from East Midlands Airport to Sheffield. The first alternative is **East Midlands Airport** —taxi- **East Midlands Parkway Train Station** —train- **Sheffield**, where the second alternative is **East Midlands Airport** —bus- **Derby Train Station** —train- **Sheffield**.

In the first alternative you may book your train ticket from East Midlands Parkway (EMP) train station to Sheffield (SHF), where you will need to **pre-book** a taxi from East Midlands Airport to East Midlands Parkway (EMP) train station through https://www.arrowprivatehire.co.uk. You can find a sample screenshot as below.



In the second alternative, you can book your train ticket from East Midlands Airport to Sheffield (SHF) through Derby, which includes a bus transfer from East Midlands Airport to Derby Train station. Then, you take your train from Derby to Sheffield. The ticket together with the connection can be booked over www.trainline.co.uk. Below is a sample route you book on the website.

Journey summary



For more information please visit http://www.eastmidlandsairport.com/

Leeds Bradford Airport to Sheffield

If you prefer fly through Leeds Bradford Airport, you need to take bus transfer from airport to the closest train station, i.e. Leeds Station (LDS).

The bus transfer details are given on http://www.flyingtigerbus.co.uk/, where bus number 757 takes you from Leeds Bradford Airport to Leeds Station as given below. Then, you need to book your train ticket from Leeds Station (LDS) to Sheffield (SHF) on www.trainline.co.uk. A sample route from Leeds Station to Sheffield Train Station is given below.

For more information please visit

http://www.leedsbradfordairport.co.uk/getting-to-the-airport/travel-by-train



Journey summary

